


# **KEN WRIGHT CELLARS**

### LABELS & VINEYARD CHARACTERISTICS




#### **Abbott Claim**

Yamhill-Carlton AVA Soil: Ancient Marine Sediments 400-475 elevation S-SE inclination

Floral & Spice Focused Tart cherry and raspberry with earthy & umami notes. Spiced with notes of cinnamon and anise

Artwork depicting harvest




#### **Bonnie Jean**

Yamhill-Carlton AVA Soil: Wellsdale 400-450 elevation E-SE inclination

Floral & Spice Focused Juicy and plush with dried blueberry, black cherry, marionberry and hints of warm spices - nutmeg & cardamom

Artwork recognizes the original cherry orchard plantings on the vineyard property



Bryce Ribbon Ridge AVA Soil: Sedimentary - Willakenzie 300 elevation S-SE inclination

Floral & Spice Focused Dark brambly fruit with with black cherry and cracked pepper & earthy based notes

Artwork is an homage to the late Bryce Bagnall, the original owner



## **Canary Hill**

Eola-Amity AVA Soil: Volcanic Rock - Jory/Nekia 450-550 elevation East inclination

**Fruit Focused** Light tannins and bright acidity. Red and blue fruit - juicy red plum, pie cherry, and marionberry

**Artwork shows Dick and Nancy** Daniel (original owners) planting the vineyard in 1983



#### Carter

Eola-Amity AVA Soil: Volcanic Rock - Nekia

325 elevation West inclination

**Fruit Focused** Darker blue & black fruits of cassis, blackberry & dried blueberry supported by firm acidity and moderate tannins

Artwork shows typical profile of this basalt filled site




#### Freedom Hill **Coastal Range**

Soil: Sedimentary - Bellpine 450 elevation SE inclination

Floral & Spice Focused Black raspberry, bing cherry & fresh turned earth mingle with delicate floral notes. Bright acidity and minerality combine for a juicy mouth feel.

Artwork showing the practice of racking with inert gas



# youth with a depth of flavor -raspberry, mulberry combine with morel mushroom for an earthy & luscious mouth feel.

Artwork shows punching down the fermentation cap

Guadalupe

should be Yamhill-Carlton AVA

Soil: Sedimentary - Willakenzie 350 elevation S inclination

Floral & Spice Focused


Very forward & attractive in its



**Dundee Hills AVA** Soil: Volcanic Rock - Jory 500 elevation SW inclination

Fruit Focused Cherry, huckleberry, cotton candy Lush texture with bright acidity provides great energy in this wine.

**Artwork shows Latchkey Vineyard** through our winery's 200 year-old doors




LATCHKEY VINEYARD

#### McCrone

Yamhill-Carlton AVA Soil: Sedimentary - Willakenzie 400 elevation S-SW inclination

Floral & Spice Focused Tart cherry and huckleberry with generous floral notes of hibiscus & rose, touches of nutmeg & black tea

Artwork of our public barrel tasting




#### Savoya

Yamhill-Carlton AVA Soil: Sedimentary - Willakenzie 350-450 elevation SE inclination

Floral & Spice Focused Fresh & bright red fruit -red plum and cranberry mingle with notes of cinnamon, tobacco and turned earth.

Original label showing the cold and wet days of winter pruning



## Shea

Yamhill-Carlton AVA Soil: Sedimentary - Willakenzie 450-600 elevation S inclination

Floral & Spice Focused Blue & red fruits of blueberry and raspberry with delicate anise and cola notes. Opulent texture and a luscious mouth feel.

Artwork shows the practice of shoot-positioning



Yamhill-Carlton AVA Soil: Sedimentary - Willakenzie 350-400 elevation W inclination

Floral & Spice Focused Red & blue fruits of raspberry, blueberry and cranberry dance with firmer tannin structure.

Artwork depicts an American Kestrel which is used in our falconry program for vineyard pest control

